

# 台塑石化股份有限公司

### **FY 2019 Results**

Mar. 2020



### 1 Financials

Agenda

2 Market Fundamental

3 Industry Outlook

4

**Plant Operation** 



## Financial Status



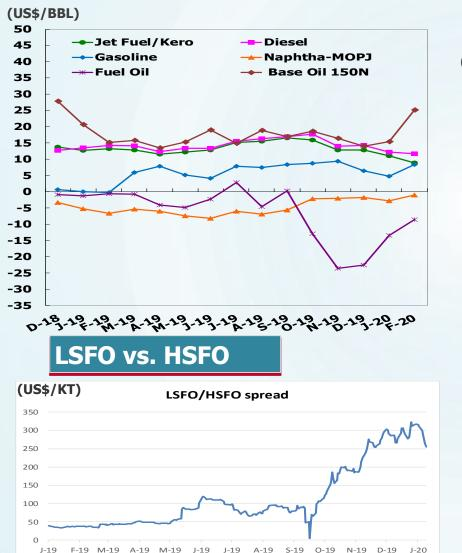
			(U	llion)	Sales Breakdown By Segment				
	4Q19	3Q19	QoQ	FY2019	ΥοΥ	6.0% 0.5% 26.1 % 67.4			
Revenues	150,771	160,012	-5.8%	646,023	-15.8%	%			
						Refinery Olefin Utility Others			
Operating Profit	8,896	8,949	-0.6%	36,786	-44.7%	Refinery -8.9%			
Net Income	7,097	12,427	-42.9%	36,748	-38.8%	<b>Olefin 7.9%</b>			
EPS	0.74	1.31	(0.57)	3.86	(2.45)	<b>Utilities -16.4 %</b>			

### Market Fundamentals

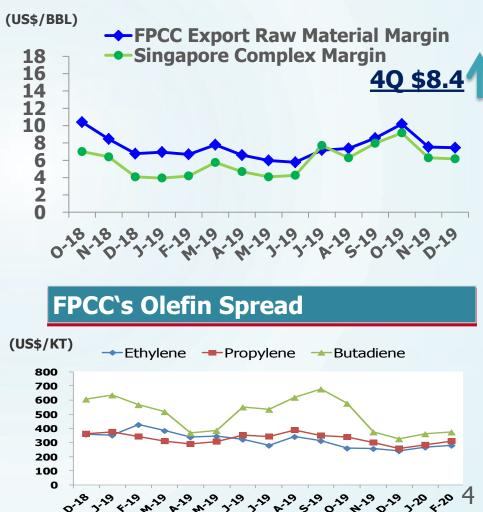


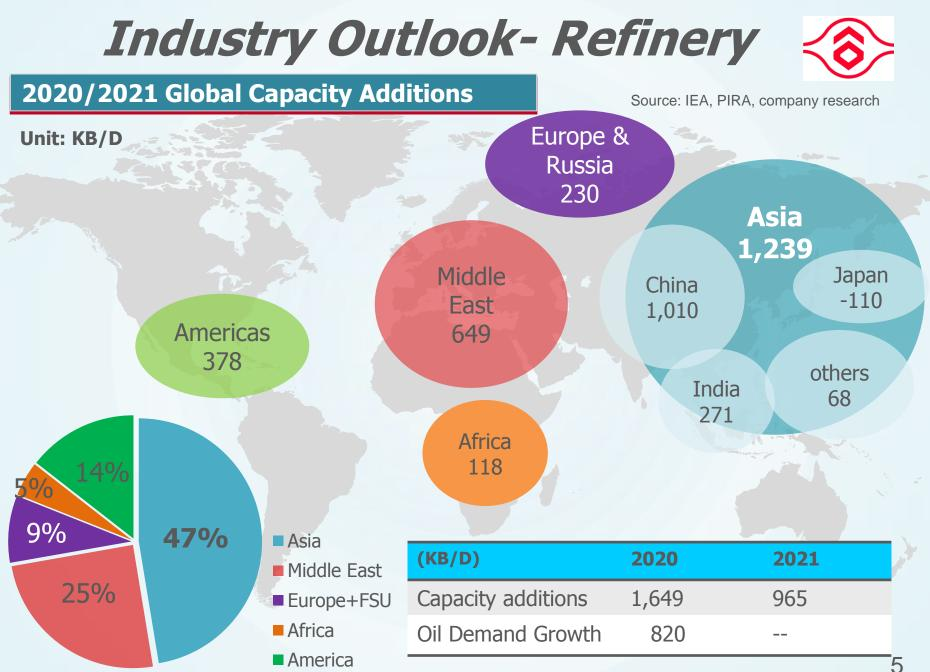
#### **Dubai Crude vs. Product Differentials**

Source: Reuters, ICIS, IHS, company data



#### **FPCC vs. Singapore complex margin**

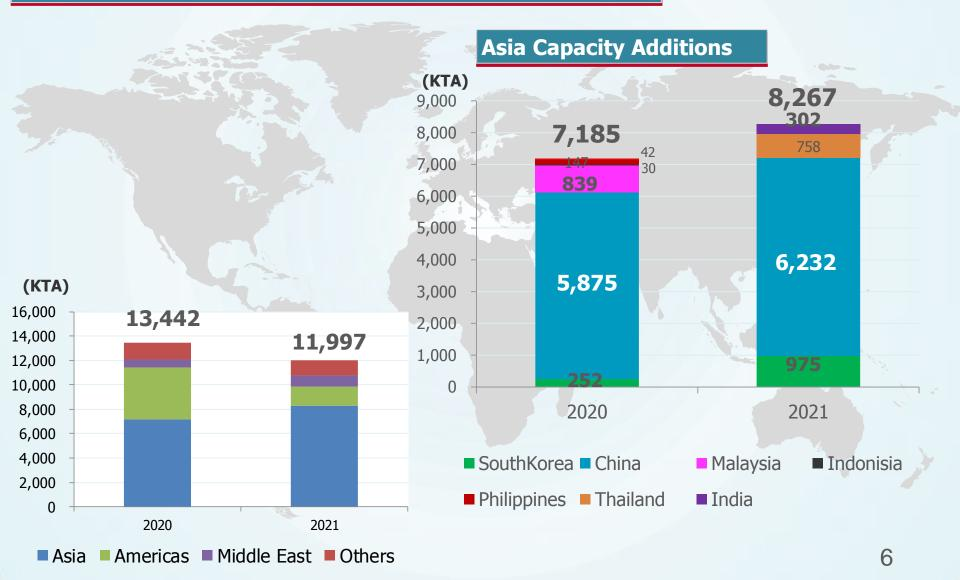




## **Industry Outlook-Olefin**

#### 2020/2021 Global Ethylene Capacity Additions

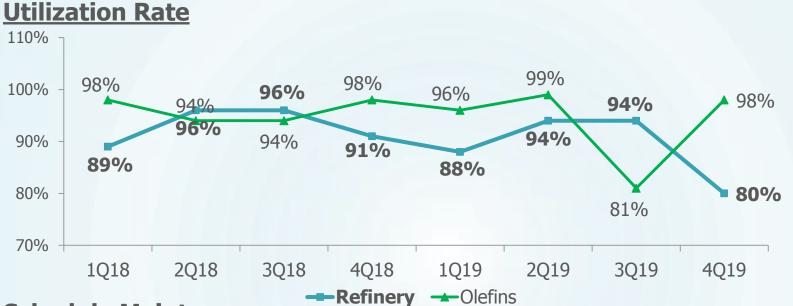
Source: IHS Chemical, Company data



**Plant Operation** 



7



#### **Schedule Maintenance**

	2020 1H							2020 2H						
	Jan	Feb	Mar	Apr	May	Jun	Jul	Aug	Sep	Oct	Nov	Dec		
CDU #1 (180K bpd)														
CDU #2 (180K bpd)														
CDU #3 (180K bpd)														
RDS #1 (80.5K bpd)														
RDS #2 (80.5K bpd)														
RCC #1 (84K bpd)														
RCC #2 (84K bpd)														
Base Oil (14 k bpd)														
Olefin #1 (0.7mta)														
Olefin #2 (1.035mta)										_				
Olefin #3 (1.2mta)														





This document has been prepared by Formosa Petrochemical Corporation ("FPCC" or the "Company") solely for meetings with potential investors

The information contained in this document has not been independently verified. No representation or warranty express or implied is made as to, and no reliance should be placed on, the fairness, accuracy, completeness or correctness of such information or opinions contained herein. None of the Company nor any of its respective affiliates, advisers or representatives shall have any liability whatsoever (in negligence or otherwise) for any loss howsoever arising from any use of this document or its contents or otherwise arising in connection with this document

This document does not constitute an offer or invitation to purchase or subscribe for any securities in the Company and neither any part of it shall form the basis of or be relied upon in connection with any contract or commitment whatsoever. Any decision to purchase securities in the offering should be made solely on the basis of the information contained in the Offering Circular

included in this document contain forward-looking statements and information relating to the Company. The Company has generally identified forward-looking statements by the use of terms such as "may", "might", "will", "expect", "intend", "plan", "estimate", "anticipate", "believe" or similar words or phrases. The Company bases these statements and financial information on its beliefs as well as its assumptions made using information currently available to it. Because these statements and financial information necessarily involve risks, uncertainties and assumptions. Actual future performance could differ materially from these forward-looking statements and financial information. The Company does not undertake to release the results of any revisions of forward-looking statements and financial information to reflect future events or circumstances. The Company cautions investors not to place undue reliance on these forward-looking statements attributable to the Company or persons acting on the Company's behalf are qualified in their entirety by these cautionary statements

No part of this document may be distributed, reproduced or transmitted to any third party

